

# "The ECOline wall mounting cabinets provide economic solutions for cabling installations 33

- Delivered assembled
- Multiple cable entry points on top and bottom
- Rigid, specially folded monoblock top and bottom case
- Non-opening side panels give extra stability
- Vented top case





600×450 - 600×600

# ECOline wall mounting enclosures





The ECOline wall mounting cabinets provide an economic solution for cabling installations.

This series is used in the offices for horizontal segments where a reduced amount of U height is required while providing a pleasing and professional look.

Attention to style with light grey RAL 7035 with left and right metal frames mean that cabinets can be deployed in the most demanding of office environments where looks really matter. Front door frames are available with a decorative stripe colour of orange.

Optimal mounting, hinging and panel mounting arrangements create a variety of equipment mounting and

arrangements create a variety of equipment mounting and access arrangements. This allows the ECOline to be used in almost all locations. Standard ECOline wall mounting cabinet is delivered as an assembled single enclosure. Wall mounting cabinets could be used as free standing with accessories castor or levelling feet under a table or in any environment.

<sup>\*</sup> Please check drawing pages for cabinet sizes.



# **STANDARD DIMENSIONS:**

Heights: 7U, 9U, 12U, 16U, 20U

Width: 600 mm

Depths: 450 mm and 600 mm

## **LOAD CARRYING CAPACITY:** 60 kg

#### **COLOUR:**

RAL 9005 black



RAL 7035 light grey



#### **STANDARDS:**

ISO 9001 :2008 Quality Management Systems

ISO 14001: 2004 Environmental Management System

19" mounting to IEC 297-1

EN 61587-1 mechanical structures ( cabinets for

electronic equipment)

Overall cabinet dimensions for IEC 297-2

#### **KEY FEATURES**

#### Easy to access

Front door features a full-length smoked and shatterproof glass door with decorative accent stripe reinforced with left/right metal frames and integral locking mechanism.

Side doors; non-removable style, screwed into top and bottom case units of enclosure.

Rear door; mechanically lockable, removable it can be used as a mounting plate at the same time. When mounting the enclosure, rear door is removed and mounted directly to the wall and the enclosure over hangs the rear panel. Being fitted straight to the with wall fast installation offers a low manpower, time saving and cost-effective solution. All giving you 2-way access to equipment.

#### **Cable entry**

Multiple cable entry points on top (Iea) and bottom(Iea), provide maximum versatility. One of them is a rubberedge sliding cover mechanism that protects and fixes the cables. On the rear door there is also a cable entry hole closed with cover. If the optional plastic cover is used is replaced with rubber edge sliding cover mechanism.

#### Construction

Rigid specially folded monoblock top and bottom case, fixed to the side panel set, provided the high level of loading capacity.

Non-opening side panels are used as upright frames (unique body) ensuring extra stability, while each side panel has 3 folded surfaces.

Vented top case provides passive air circulation via convection. There are vented fan holes suitable for cooling unit. (see accessories)

19" mounting angles (front/2 ea.) allow for flexible configuration and are adjustable in depth. Extensive range of accessories.

# Stand alone application

All ECOline cabinets can be used as stand alone by using castor group or with levelling feet. (Please see the accessories for levelling feet and castor group) Can be used under tables or in narrow places.





PART NUMBER DEFINITION FOR

600×450 - 600×600

#### STEPS TO SELECTING THE RIGHT WALL MOUNTING CABINETS

In addition to Estap product part numbers, the options mentioned below are to supply the right definition to meet your requirements. Each wall mountinging and free standing enclosure section in the catalogue, has a "Main part numbers" and "Options" sections.

The below example explains how to select the right options.

#### As for the ECOline wall mounting cabinets, the product part number has the below structure:

Product range name + U height (HHU) + Width&depth (DD)

# As for the ECOline wall mounting cabinets, the product options have the below structure:

Colour option (MX) + Front door option (FX)

#### **HOW TO SELECT THE OPTIONS**

Step I - Please choose product part number.

For example: ECO7U600

Step 2 - Please choose the colour from the table and place it after the part number.

For example: **ECO7U600 - M02** (MX=Look at the MX colour options on the next page).

Step 3 - Please choose the front door from the table and place it after **MX** colour.

For example: **ECO7U600 - M02 -F26** (FX= Look at the FX front door options on the next page).

#### **MAIN PART NUMBER STRUCTURE** ECO - HHU -DD Product Width=600 mm range ECOline height Depth + DD 450 7U 9U 600 **ECO** 12U 16U 20U



# **MAIN PART NUMBER STRUCTURE**

**ECO**: ECOline wall mounting product range

**HHU:** "U" height

DD : Depth (width= 600 mm)

#### **OPTIONS**

**MX**: Colour options

M01= RAL 9005 black

M02= RAL 7035 light grey



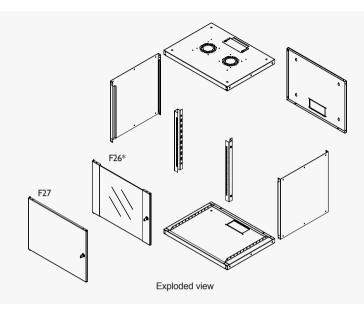
**FX** : Front door options

F26\*= Single opening shatter proof glass door with left and right metal frame, single point barrel type locking

F27= Single opening solid metal door with single point barrel type locking

<sup>\*</sup> F26 is the standard front door.





# ECOline wall mounting cabinets 19" 600 x 450 mm

Part number	Product definition (mm)	Size	Width: overall (mm)	Depth: overall (mm)	Height: vertical mounting profile (mm)	Height: overall (mm)
ECO7U450	7U 600x450	7	600	450	397	402
ECO9U450	9U 600x450	9	600	450	485	491
ECO12U450	12U 600x450	12	600	450	618	624
ECO16U450	16U 600x450	16	600	450	<i>7</i> 98	802
ECO20U450	20U 600x450	20	600	450	976	980

# ECOline wall mounting cabinets 19" 600 x 600 mm

Part number	Product definition (mm)	size	Width: overall (mm)	Depth: overall (mm)	Height: vertical mounting profile (mm)	Height: overall (mm)
ECO7U66	7U 600x600	7	600	600	397	402
ECO9U66	9U 600x600	9	600	600	495	491
ECO12U66	12U 600x600	12	600	600	618	624
ECO16U66	16U 600x600	16	600	600	798	802
ECO20U66	20U 600x600	20	600	600	976	980

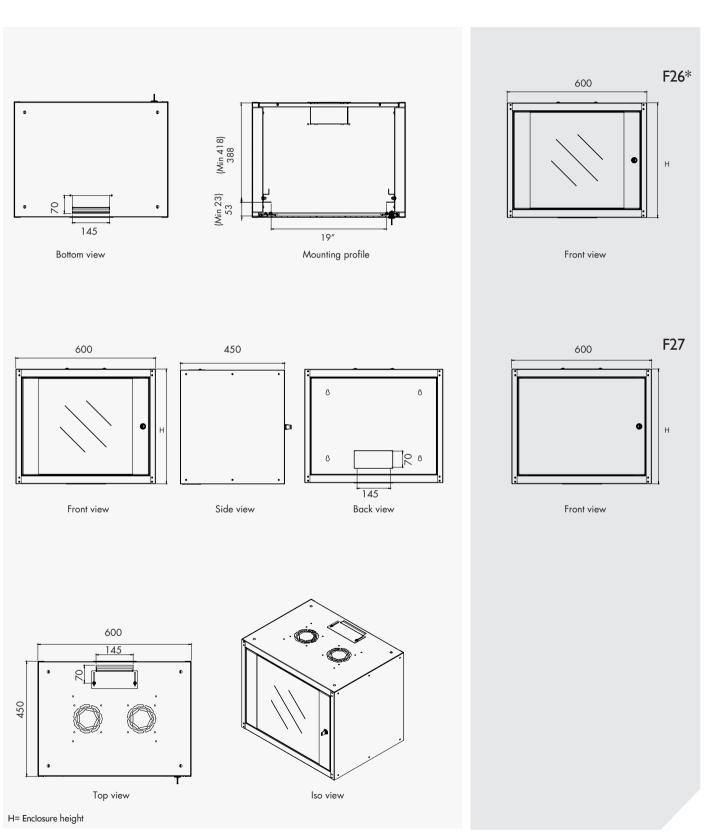
<sup>\*</sup> F26 is the standard door.





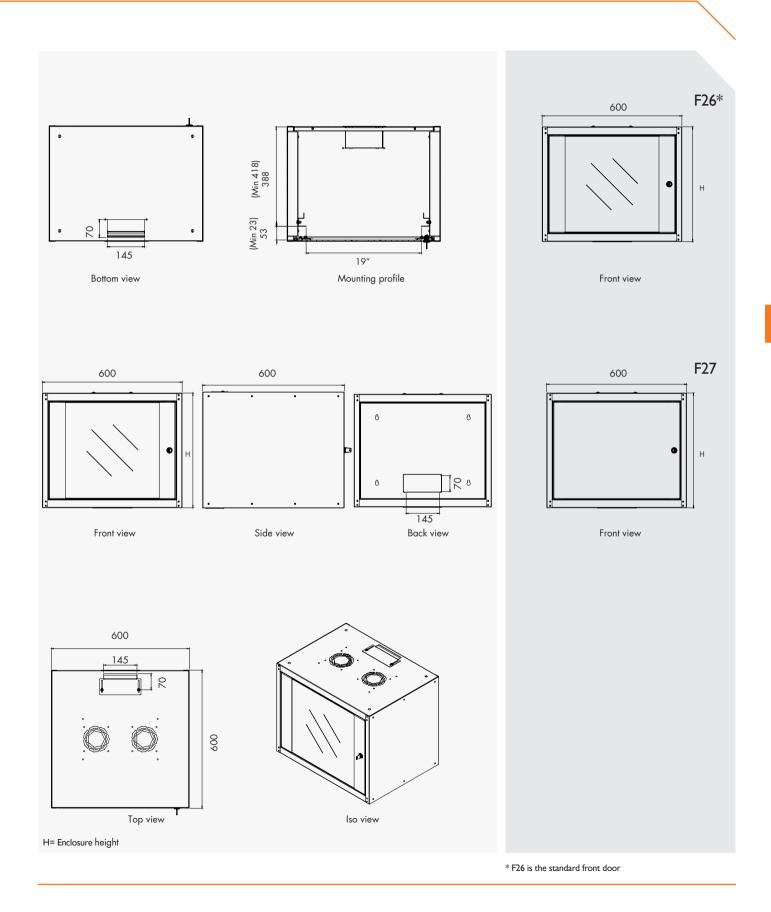
**TECHNICAL DRAWINGS FOR** 

600x450 - 7U/9U/12U/16U/20U



 $\ast$  F26 is the standard front door









### **TECHNICAL SPECIFICATIONS**

#### **TESTS AND CERTIFICATIONS**

#### **Environment**

EN61587-1/4.2, IEC60068-2-1, IEC60068-2-2, IEC60068-2-30, IEC60917 and IEC60297

#### **Industrial Environment**

EN61587-1/4.3, IEC60068-2-42, IEC60068-2-43 and IEC60068-2-49, IEC60068-2-1, IEC60917 and IEC60297

#### Statical mechanical structure load test

EN61587-1 / 5.2.2, IEC60917 and IEC60297

#### Statical mechanical structure stability

EN61587-1 / 5.2.2, IEC60917 and IEC60297

#### Dynamic load, vibration and mechanical stroke

EN61587-1 / 5.3.1, EN61587-1 / 5.3.3, IEC60917, IEC60297, IEC62208

#### **Grounding continuity**

EN61587-1 / 6.2, IEC60917 and IEC60297

#### **Fire and Flame Resistance**

EN61587-1 / 6.3, IEC60917 and IEC60297

#### Corrosion

ISO9227 and ASTM B 117-85, IEC60917 and IEC60297

#### IP protection degree

IP20 accordingly EN61587-1 / 6.4, IEC60529, IEC60917 and IEC60297

#### **Transportation**

ETS300019-1-2 Class2.3

#### **Storage**

ETS300019-1-1 Class 1.2

#### **Security**

EN60950 LVD

#### **PURCHASED PRODUCT CERTIFICATION**

#### **Sheet Steel**

DIN EN 10130 - 99 Ereğli DC-01 6112, 7122, RoHS

#### **Electrostatic Powder Coating**

ISO 9001, ISO 2178, ISO 2813, ISO 6272, ISO 8130-5, ISO 8130-3. RoHS

#### Fan

ISO 9001, CE (89/336/EEC EMC, 73/23/EEC LVD), RoHS

#### Glass

ISO 9001, EN 12150 - 1:2000 tempered and secure

#### **Fixings**

DIN 7985, DIN 965, DIN 7981, DIN 934, DIN 985, DIN 933, RoHS

#### **Castors**

TS EN 12530, TS EN 12532, RoHS

#### Lock

DIN 1743, DIN 53571, RoHS

#### **KEY FEATURES**

Main framework has a structure which increases mechanical resistance and provides aesthetic appearance, manufactured with U shaped side panels closing on the top and bottom case for framework stability. Manufactured and tested to provide axial (x, y, z) resistance that meets EN 61587-1 / 5.2.1 and 5.2.2, and external impact resistance that meets EN 61587-1 / 5.3.3.

Bottom and upper cases have a structure which increase the resistance and strength of the cabinet. Monoblock bended top and bottom housing cases provide better stability. Each side panel body is screwed to top and bottom cases with M6x15 special screws. Cable access at top case has a sliding type blanking access plate that would block dust inlet.

A plastic cable entry cover plate housed at bottom case can be replaced with the cable entry on top which is sliding and rubber edged one; incase of cable placement from bottom.

Additionally there is a plastic cable entry cover plate housed at the rear panel which can be used when the cables are coming from the wall.

Rear panel in standard, mechanically locks with 2 screws from inside which allows rear panel to be used as a wall fixing pattern and bracket. Side panels are non-openning screwed style, for maximum stability.

Front door is covered by glass which is tempered, anti-static, secure and smoked glass (4 mm thickness) with decorative stripe, according to EN 12150-1:2000 standard. Front glass has left and right metal frame structure with high density polyurethane adhesive and screw. It can open 105 degrees, is removable and lockable. Vented top panel housing with a dedicated space for ventilation, fan module system allows easy installation of max. 2 fans.

19"(inch) mounting angles for 2 ea. in front are part of cabinet interior configuration and adjustable in depth.

The cabinet meets EN 61587-1, IEC 60917, IEC 60297 standards. RoHS compliancy, Gost and TSE certified.

Cabinets are manufactured in our factory which has ISO 9001: 2008 Quality Assurance System and our responsibility for Environment with ISO 14001:2004 Environmental Management System.



#### **TECHNICAL SPECIFICATIONS**

#### **Custom number**

85380000 / 85381000 / 853710990019

Packs of (ea.)

П

#### **Shipping structure**

Assembled

## **Mounting surface**

Wall mounting

#### Load carrying capacity (kg)

60

### **Certification on product**

TSE. Gost

#### **Surface finish**

Electrostatic powder coated c/with surface treatment, 80 +/ - 5 micron paint thickness and tested according to IEC 60068-2-1,2-2, 2-30, 2-42, 2-43, 2-49, 2-11

#### Standard colour

RAL 7035 light grey and RAL 9005 black

#### **IP** protection standard

IP20

#### **FRONT DOOR**

Shatterproof glass with left and right metal frame

#### **Glass**

4 mm thickness full-length smoked, shatterproof, tempered, secure

### Front door construction

Single door opening with barrel type lock

#### Front door lock

Barrel type, single point locking

#### Adhesive material

High density polyurethane DIN 53479, DIN 53505

# Hinge system

Spring loaded

#### Door opening angle and swapping

105 degree, possible to swap one side to the other

# SIDE PANEL

Solid metal, 1,0 mm. Left and right (2 ea.)

#### Construction

Fixed with screws

### Lock

No lock

#### **REAR PANEL**

Solid metal, 1,5 mm

#### **Rear panel construction**

Mechanicaly locked with 2 screws from inside

#### **FRAMEWORK**

#### Top and bottom base units

Solid metal I mm

#### **Constructions**

Monoblock multi-folded system

#### **UPRIGHTS**

Solid metal I mm

# **Uprights construction**

Tightly fixed in to top and bottom base units.

Side panels are main carrying frames for the cabinet.

#### **INTERIOR PARTS**

#### 19" mounting angles

Solid metal, Imm

3 times folded as "C" profile system

2 ea. in front, pre-configured

Zinc plated, passivated, 8-12 micron

Adjustable in depth



# ECOline wall mounting accessories





# FREQUENTLY USED ACCESSORIES SELECTION CHART FOR ECOline WALL MOUNTING

**Estap has a wide range of accessories:** Heavy duty fixed shelves, sliding shelves, fans, cooling units, vertical cable managements, cable rings, organisers, trays, plinth and so on...

\* See the other accessories part numbers and definitions on pages 173-213.

Please state colour choice in your orders.

M01=RAL 9005 black and M02= RAL 7035 light grey

# Frequently used accessories selection table



ECOline / Shelves	Enclosure size*		
Part numbers	600x450	600x600	
Fixed shelves (rack mount)	E44RAK25/E44RAK35	E44RAK25/E44RAK35	
Sliding shelves (If enclosure configured with 4 pcs. 19"rails)		M44HRK60	



ECOline / Fan units	Enclosure size*		
Part numbers	600x450	600x600	
1 Fan unit with on/off switch	M11HV1FW	M11HV1FW	
2 Fan unit with on/off switch	M11HV2FW	M11HV2FW	
1 Fan unit with thermostat unit	M11HV1FW T	M11HV1FW T	
2 Fan unit with thermostat unit	M11HV2FW T	M11HV2FW T	



ECOline / Cable management	Enclosure size*		
Part numbers	600x450	600x600	
19'' 1U cable management panel	E44ORG1U	E44ORG1U	



ECOline / PDU	Enclosure size*		
Part numbers	600x450	600x600	
6 way PDU with 1x16A CCTbreaker,1U	M446AL_ES	M446AL_ES	



ECOline / Fixing	Enclosure size*		
Part numbers	600x450	600x600	
Fixings / M6 cagenut, washer, screw (1 set=20 pcs.)	KFS6X15	KFS6X15	

<sup>\*</sup> Please check drawing pages for cabinet sizes.